

# DC COMPONENTS CO., LTD.

## RECTIFIER SPECIALISTS

BA157G THRU BA159G

## 

### **FEATURES**

- \* Fast switching
- \* Low Iwakage
- \* Low forward voltage drop
- \* High current capability
- \* High current surge
- \* High reliability
- \* Glass passivated junction

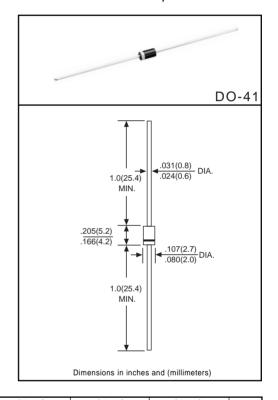
## MECHANICAL DATA

- \* Case: Molded plastic
- \* Epoxy: UL 94V-0 rated flame retardant
- \* Lead: MIL-STD-202E, Method 208 guaranteed
- \* Polarity: Color band denotes cathode end
- \* Mounting position: Any
- \* Weight: 0.33 gram approx.

#### MAXIMUM RATINGS AND ELECTRICAL CHARACTERISTICS

Ratings at 25 °C ambient temperature unless otherwise specified. Single phase, half wave, 60 Hz, resistive or inductive load.

For capacitive load, derate current by 20%.

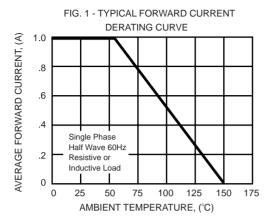


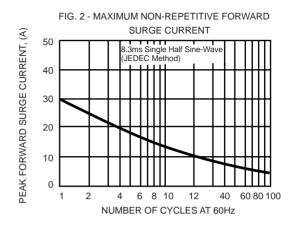
	SYMBOL	BA157G	BA158G	BA159G	UNITS
Maximum Recurrent Peak Reverse Voltage	VRRM	400	600	1000	Volts
Maximum RMS Voltage	VRMS	280	420	700	Volts
Maximum DC Blocking Voltage	VDC	400	600	1000	Volts
Maximum Average Forward Rectified Current at TA = 55°C	lo	1.0			Amps
Peak Forward Surge Current 8.3 ms single half sine-wave superimposed on rated load (JEDEC Method)	IFSM	30			Amps
Maximum Instantaneous Forward Voltage at 1.0A DC	VF	1.3			Volts
Maximum DC Reverse Current at Rated DC Blocking Voltage TA=25°C	IR -	5.0			— μAmps
Maximum Full Load Reverse Current Average, Full Cycle .375"(9.5mm) lead length at T L = 55°C		100			
Maximum Reverse Recovery Time (Note 1)	trr	150	250	500	nSec
Typical Junction Capacitance (Note 2)	CJ	15			pF
Operating and Storage Temperature Range	TJ, TSTG	-55 to +150			۰c

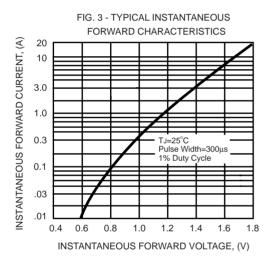
NOTES: 1.Test Conditions: IF = 0.5A, IR = 1.0A, IRR = 0.25A 2.Measured at 1 MHz and applied reverse voltage of 4.0 volts

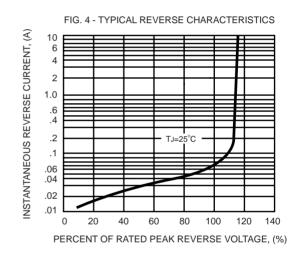
REV-3,MAR,2017 1 www.dccomponents.com

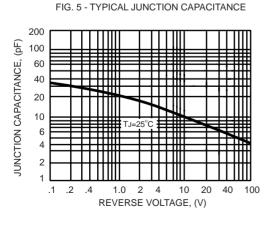
# **RATING AND CHARACTERISTIC CURVES (BA157G THRU BA159G)**











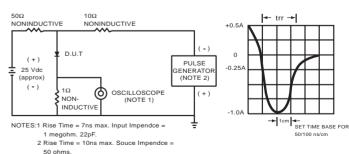


FIG. 6 - TEST CIRCUIT DIAGRAM AND REVERSE RECOVERY TIME CHARAC TERISTIC

### Disclaimer

Any Customer or user of this document or products described herein in such applications shall assume all risks of such use and will agree to hold *DC COMPONENTS* are harmless against all damages.

DC COMPONENTS disclaims any and all liability arising out of the application or use of any product, including consequential or incidental damages. Statement regarding the suitability of products for certain types of applications are based on DC COMPONENTS's knowledge of typical requirements that are often placed on DC COMPONENTS products in generic applications. Such statements are not binding statements about the suitability of products for aparticular application. It is the customer's responsibility to validate that a particular product with the properties described in the product specification is suitable for use in a particular application.

*DC COMPONENTS* reserve the right to make modifications, enhancements, improvements, corrections or other changes without further notice to this document and any product described herein, and disclaim any and all liability for any errors, inaccuracies or incompleteness contained in any datasheet or in any other disclosure relating to any product. Parameters provided in datasheets and specifications may vary in different applications and performance may vary over time. All operating parameters, including typical parameters, must be validated for each customer application by the customer's technical experts. Product specifications do not expand or otherwise modify *DC COMPONENTS*'s terms and conditions of purchase, including but not limited to the warranty expressed therein.

Unless otherwise in writing, *DC COMPONENTS* products are intended for use as general electronic components in standard applications (eg: Consumer electronic, Computer equipment, Office equipment, etc.), and not recommended for use in a high specific application where a failure or malfunction of the device could result in human injury or death (eg: Aerospace equipment, Submarine cables, Combustion equipment, Safety devices, Life support systems, etc.)

Customers using or selling *DC COMPONENTS* products not expressly indicated for use in such applications do so at their own risk. If customer intended to use *DC COMPONENTS* standard quality grade devices for applications not envisioned by *DC COMPONENTS*, please contact our sales representatives in advance.

